### Part I: Basic Electricity

- > Prelude
- ➤ Atomic Stuff
- ➤ Voltage, Resistance, Current, Power, Energy
- ➤ DC Series Circuits
- ➤ DC Parallel Circuits
- > AC Circuits in brief

#### Lecture 2

28 January, 2013

### Announcements (1/28/13)

- > 401B and 501B:
  - ► Laboratory Meeting Tues Jan 29, 400-500 pm
- ➤ Electricity Test in 2 weeks (Feb 11)
- Fill out and hand in 3x5 cards to Lauritz

#### Prelude: Scale of Measurement

- $\triangleright$  Deci =  $10^{-1}$
- ightharpoonup Kilo =  $10^3$
- ➤ Centi = 10<sup>-2</sup>
- $\rightarrow$  Mega =  $10^6$
- $\rightarrow$  Milli =  $10^{-3}$
- $\rightarrow$  Giga =  $10^9$
- ➤ Micro = 10-6
- $ightharpoonup Giga = 10^3$   $ightharpoonup Tera = 10^{12}$
- ightharpoonup Nano = 10-9
- ightharpoonup Pico =  $10^{-12}$
- ightharpoonup Fento =  $10^{-15}$
- Bits, Bytes, Mega, Giga, Tera (explained)

  1 bit = a 1 or 0 (b)
- 4 bits = 1 nybble (?)
- 8 bits = 1 byte (B)
- 024 Kilobytes = 1 Megabyte (MB)
- 1024 Megabytes = 1 Gigabyte (GB

Foundations:

Basic Electricity
Basic Neurophysiology
Basic Neuroanatomy

What's a Trillion \$ (Tera \$)

http://www.pagetutor.com/trillion/index.html

### Prelude: 3 Great Forces

➤ Nuclear Strong, very short (subatomic) distances ...

➤ Electrostatic Holds all kinds of stuff together in the everyday world

➤ Gravitational Weakest, but impressive over very large distances

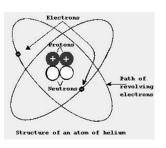
and with large masses

### Static Electricity

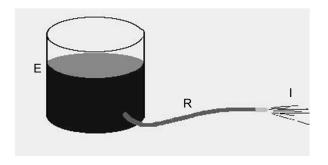
- > Friction with Poor Conductors
- > Electrons displaced from one substance to the other (e.g Hair to comb, carpet to body)
- ➤ Leads to voltage potential (i.e., difference)

#### **Electrostatic Forces**

- > Due to charged subatomic particles
  - > Proton
  - ➤ Electron
  - ➤ but not Neutron
- ➤ The Law:
  - ➤ Unlike Charges Attract
  - ➤ Like Charges Repel



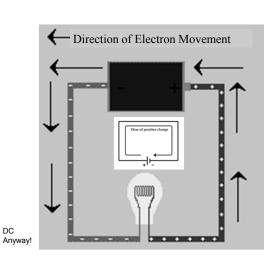
### Basic Electricity by Analogy



### Free Electrons

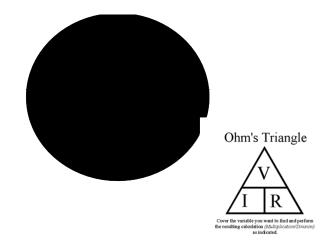


Demo

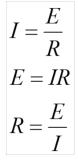


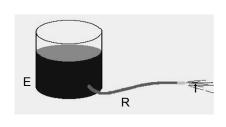
### **Details Details**

Symbol	Term	aka	Unit
E	Voltage	Electromotive Force	Volts (V)
I	Current	Rate of Flow	Amperes (A)
R	Resistance		Ohm (Ω)
P	Power	Rate of work	Watt (w)
W	Energy	Ability to do work	Watt-Second (Joule)

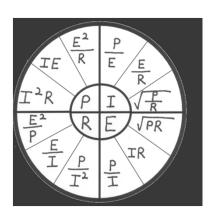


### Ohm's Law

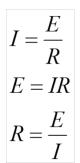


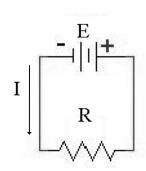


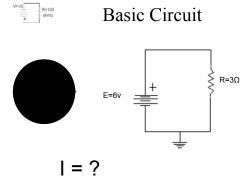
See also: http://www.falstad.com/circuit/e-ohms.htm



# Ohm's Law



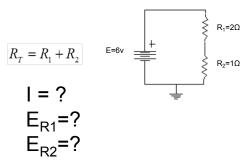




Volt-Ohm Meter Demo

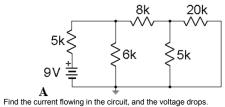


### Series Circuit



Java Demo

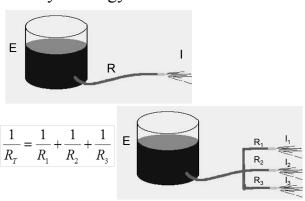
### **Complex Circuits**



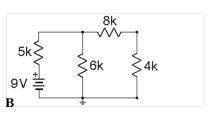
YIKES! Need to reduce. Start at the parallel combination of 20k and 5k resistors; it is replaced with its effective resistance of 4k [1/R<sub>equiv</sub> = 1/20 + 1/5 = 1/20 + 4/20 = 5/20 = 1/4].

This and subsequent slides on this circuit adapted from: "http://www.physics.udel.edu/~watson/phys345/examples/effective-circuit.html"

# By Analogy: Series Vs Parallel

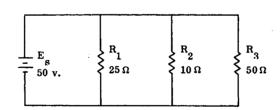


### Slightly less Complex Circuit



Looking Better. The effective resistance of 4k is in series with the actual resistance of 8k, leading to replacement by its effective resistance of 12k.  $[R_{\text{equiv}} = 4k + 8k]$ 

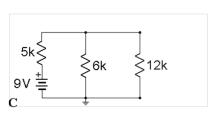
### Parallel Circuit



$$R_T = ?$$
  
 $I_T = ?$ 

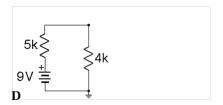
$$I_1 = ?$$
  $I_3 = ?$ 
 $I_2 = ?$   $\frac{1}{R_T} = \frac{1}{R_1} + \frac{1}{R_2} + \frac{1}{R_3}$ 

### Less Complex Still



Better Still. Now there is a parallel combination of 12k and 6k resistors; it is replaced with its effective resistance of 4k [ $1/R_{equiv} = 1/12 + 1/6 = 1/12 + 2/12 = 3/12 = 1/4$ ].

### Now Series: Almost Simple



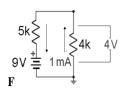
Now we have a simple series circuit! Finally, the equivalent resistance for the entire circuit is 9k.  $[R_{\text{equiv}} = 4k + 5k].$ 

### Now Series: Almost Simple



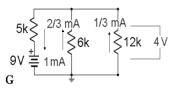
[I = E/R = 9 V/9 k = 1 mA]

### Working Back: Voltage Drops and Current



The real 5k resistor and the effective 4k resistance each have 1 mA of current since they are in series. Thus the 4k resistance has 4V of voltage difference across it (by Ohm's law).

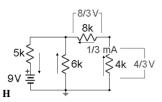
#### Working Back: Voltage Drops and Current



Breaking the 4k resistance into its component parts (in parallel), we find that 2/3 mA of current flows in the 6k resistor and 1/3 mA flows in the effective resistance of 12k.

- I = E/R = 4/6K = 2/3 mA
- I = E/R = 4/12K = 1/3 mA

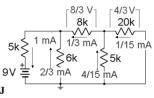
#### Working Back: Voltage Drops and Current



Breaking the 12k resistance into its component parts (in series), we find that there is 8/3 V across the 8k resistor and 4/3 V across the effective

- resistance of 4k.  $E = IR = 4K\Omega * 1/3 \text{ mA} = 4/3 \text{ V}$   $E = IR = 8K\Omega * 1/3 \text{ mA} = 8/3 \text{ V}$

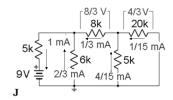
#### Working Back: Voltage Drops and Current



Finally, breaking the 4k resistance into its component parts (in parallel), we find that 1/15 mA of current flows in the 20k resistor and 4/15 mA flows in

- I = E/R = (4/3V)/20KΩ = 4/60 mA = 1/15 mA I = E/R = (4/3V)/5KΩ = 4/15 mA

#### Working Back: Voltage Drops and Current

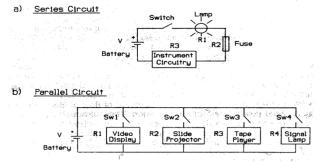


Summarizing:

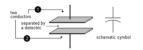
- Current through the battery?
   Current through the 8k resistor?
- 3. Voltage difference across the 20k resistor?
- 1 mA
- 1/3 mA 4/3 V

# In Real Life...

B. MARSHALL-GOODELL, L. TASSINARY, AND J. CACIOPPO



### Capacitance



Capacitor = two conductors separated by a dielectric.

Dielectric = material that is a good insulator (incapable of passing electrical current), but is capable of passing electrical fields of force. Examples include glass, porcelain.



Charged Capacitor = more electrons on one conductor plate than on the other.

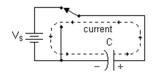
### Capacitance

➤ Two closely spaced plates – offer essentially no resistance



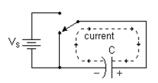
- > As negative charge built up on first plate due to flow of electrons, a positive charge would build up on second plate
  - > The current charges the plates of the capacitor, but does not flow through the capacitor, itself.

### Capacitance



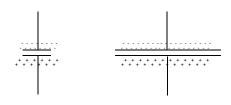
Charging - current flows until capacitor is fully charged, then stops

Discharging - current flows in reverse direction until capacitor fully discharged




### Capacitance – Size Matters

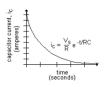
➤ Which has more capacity?



➤ More capacity, more current flows before capacitor is fully charged

### **Capacitor Time Constants**





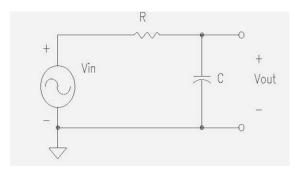
Over time. Capacitor's voltage increases

Current flow grinds to a halt

The capacitor's time constant TC=

- The time in seconds for it to become 63.2% charged
  The time in seconds for current flow have slowed by 63.2% from its starting value

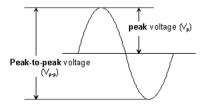
#### Using Capacitors to make Low Pass Filters



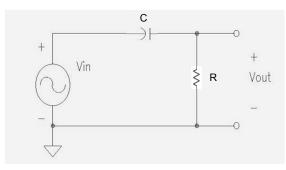
What will happen to fast signals; slow signals?

#### **AC Circuits**

- DC Circuit: Current Flow is unidirectional, from
- **(b)** AC Circuit: Current Flow switches direction periodically (at a given frequency in Hz)



#### Using Capacitors to make High Pass Filters



What will happen to fast signals; slow signals?

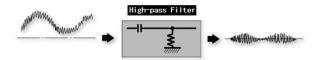
## AC Circuits and Capacitance

- ➤ Slowly alternating signals
  - > will fully charge capacitor, and signal will be impeded
- > Rapidly alternating signals
  - ➤ will not fully charge the capacitor before the direction of flow reverses, allowing signals to pass unimpeded

http://micro.magnet.fsu.edu/electromag/java/capacitor/

http://www.vjc.moe.edu.sg/academics/dept/physics\_dept/applet/rc/rc.htm





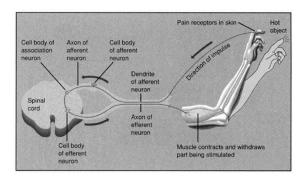
### Part II: Basic Neurophysiology

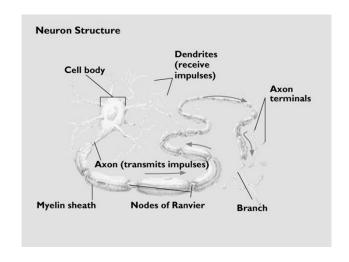
- > Three basic units inside the brain
  - ➤ Glial cells
  - > Extracellular space: not really space
  - ➤ The neuron
    - ➤ Three types:
      - ➤ Sensory
      - > Motor
      - ➤ Interneuron



Brown & Benchmark Introductory Psychology Electronic Image Bank copyright ⊚ 1995 Times Mirror Higher Education Group, Inc.

#### Withdrawal Reflex





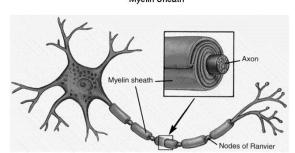
Brown & Benchmark Introductory Psychology Electronic Image Bank copyright ⊚ 1995 Times Mirror Higher Education Group, Inc.

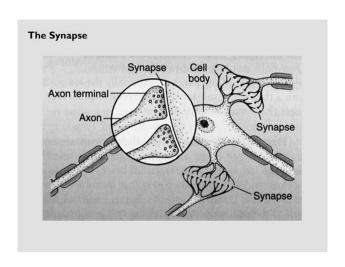
#### The Common Household Neuron

- ➤ <u>Vary widely</u>, but <u>all have</u>:
  - > Cell body (soma)
  - Dendrites
  - > Axon
    - Myelin sheath
    - Nodes of Ranvier
    - Microtubules
    - Terminal buttons (AKA synaptic knob)
- $\triangleright$  Nerve = a bundle of axons

Jump to Next

#### Myelin Sheath





#### **Axonal Conduction**

#### ➤ <u>Depolarization</u>

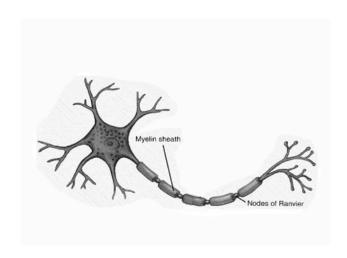
- ➤ Threshold
- > Axon Hillock
- ➤ Na ions rush in resulting in:
- > Action potential;
  - ➤ All or none phenomenon, high frequency
  - > Afterpotentials; hyperpolarizing, depolarizing; slow frequency
  - > Changes in membrane permeabilities
  - ➤ <u>Propagation</u>

#### > Refractory period

Jump to Next

#### **Neural Communication**

- ➤ Axonal Conduction (electro-chemical)
- > Synaptic Transmission (chemico-eletrical)



### **Axonal Conduction**

#### Resting potential

- ➤ Inside of cell slightly negative
- > Two forces act upon these ions
  - > Concentration gradient--osmotic force
  - ➤ Electromotive force
- ➤ Equilibrium potential:

  - E<sub>ion</sub> = (R\*T/z\*F) \* ln(Conc<sub>Ex</sub>/Conc<sub>In</sub>)
     where R is gas constant, T is temperature, z is ionic valence, and F is Faraday's constant.
- ➤ The Hodgkin & Huxley Model

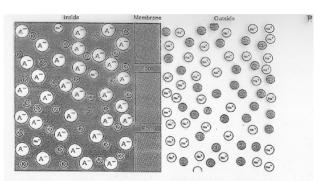
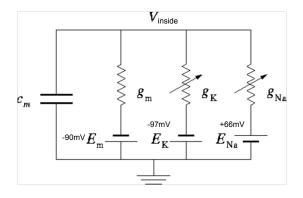
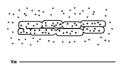
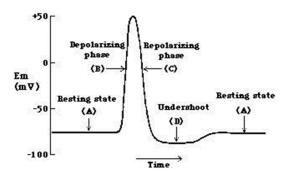


Fig. 2-3. Intra- and extracellular distribution of the ions. On both sides of the membrane, the different ions are indicated by circles of different diameter, proportional in each case to the diameter of the (hydrated) ion.  $\Lambda^+$  designates the large intracellular protein anions. The passages through the membrane, the "pores," are just large enough to permit the  $\mathbb{K}^+$  ions to diffuse through.



For interactive link: http://ssd1.bme.memphis.edu/icell/squid.htm

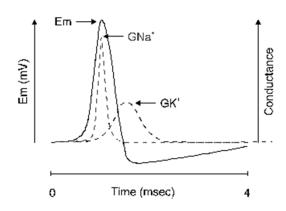


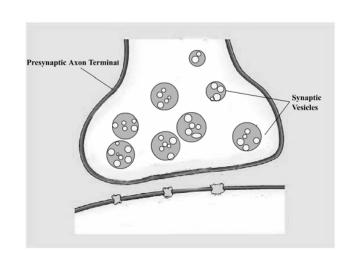


### Synaptic Transmission

- ➤ Not an all-or-none phenomenon
- > Synaptic gap or cleft at the synaptic junction
- Single axon splits near end--terminal arborization
- ➤ As action potential arrives
  - Synaptic vesicles migrate to cell membrane fuse and release
  - Neurotransmitters diffuse across the synaptic cleft
  - >combine with post-synaptic receptors
  - When neurotransmitter binds to a receptor on the post-synaptic cell, a slow electrical potential (post-synaptic potential) is generated:

  - >5 to 20 mV at peak amplitude >20-150 msec in duration (50 to 6 Hz)





#### Synaptic Transmission

- ➤ Post-synaptic potentials (PSP's);
  - **Excitatory**
  - ➤ Inhibitory
  - ➤Interaction
- > Summation/Integration
  - > temporal

  - > spatial > decremental conduction on dendrites and soma
- > axon hillock is critical area at which threshold must be reached
- > After release of neurotransmitter,

  - ▶ reuptake▶ degradation
- > Functional Synaptic Units

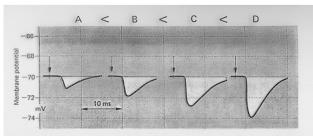
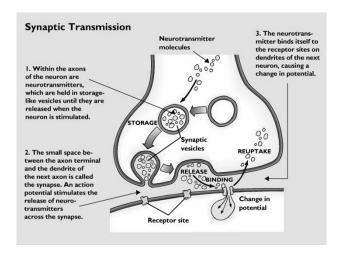


Fig. 3-11. Inhibitory postsynaptic potentials. Experimental arrangement as in Fig. 3-10, except that here an antagonist nerve is stimulated.

#### Jump to Next



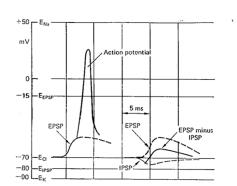
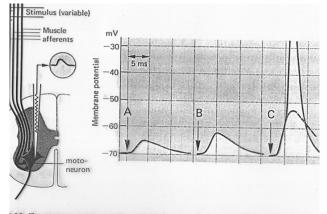
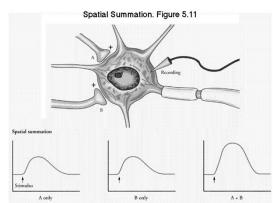


Fig. 3-14. The effect of an IPSP on the action potential; experimental arrangement as in Fig. 3-13. The homonymous nerve is stimulated strongly enough to produce a suprathreshold EPSP (left). On the right, the antagonist nerve is stimulated about 3 ms before the homonymous nerve. The equilibrium potentials of Na+, K+, Cl-, EPSP, and IPSP are shown.



3-10. Excitatory postsynaptic potentials, recorded intracellularly from a mote fferents in the peripheral nerve from the associated muscle are stimulated el

ence. Copyright @ 1995 Times Mirror Higher Education Group, Inc., Dubuque, IA



Jackson Beatty, Principles of Behavioral Neuroscience. Copyright @ 1995 Times Mirror Higher Education Group, Inc., Dubuque, IA

